

EVENT VENUE GUIDE

Find the Perfect Sierra Setting for Your Next Conference or Meeting




MAIN LODGE

- Mountainside Conference Center on the 3rd floor
- 6,600 square feet of meeting and event space
- Mammoth Mountain's largest conference center

You can't get any closer to Mammoth's trails and slopes than at the Mountainside Conference Center, where the outstanding feature is a floor-to-ceiling wall of windows that allows for a view of the action outside. To enjoy Mammoth's remarkable scenery and truly feel you've escaped the grind, there's no better place to hold your event. The Mountainside Conference Center is a part of Mammoth history – originally it was the bottom station of Mammoth's first gondola. It is located next to Tusk's Bar and the Broadway Marketplace, and within walking distance to Mammoth Mountain Inn.

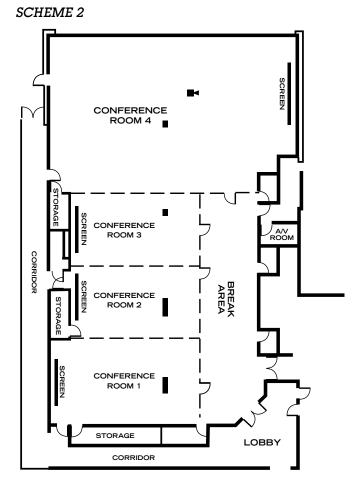
The Mountainside Conference Center can be arranged in eight different configurations using moveable partition walls.



	SQUARE FEET	LENGTH & WIDTH	CEILING HEIGHT	THEATER	U-SHAPE	CLASSROOM	BOARDROOM	BANQUET	RECEPTION
All	6284 SQ FT	69' L x 107' W	11'	450	75	350	80	350	450
Conference Room 1	947 SQ FT	40' L x 23' W	11'	60	30	40	25	50	70
Conference Room 2	713 SQ FT	35' L x 19' W	11'	45	20	30	25	30	60
Conference Room 2-3	1415 SQ FT	35' L x 38' W	11'	90	35	55	45	60	100
Conference Room 3	702 SQ FT	35' L x 19' W	11'	45	20	30	25	30	60
Conference Room 4	2881 SQ FT	69' L x 43' W	11'	275	50	140	50	160	325
Conference Room 2-4	5338 SQ FT	69' L x 84' W	11'	450	65	325	75	260	450
Conference Room 3-4	3912 SQ FT	69' L x 63' W	11'	450	60	150	60	200	450



MOUNTAINSIDE CONFERENCE CENTER MOUNTAINSIDE CONFERENCE CENTER STORAGE LOBBY CORRIDOR



McCOY STATION

- Located mid-mountain; accessible by a
 7-minute ride up the Panorama Gondola
- 10,000 square feet of event space
- Mammoth's highest dining and event option

McCoy Station offers Mammoth's best views of the Minarets and the surrounding area. A variety of event venue options are available within the building, which can be rented anytime in the summer or after 6pm in the winter. Reserve McCoy Station for parties and banquets up to 300 people or choose Parallax restaurant for a lunch or dinner event of up to 100 people.

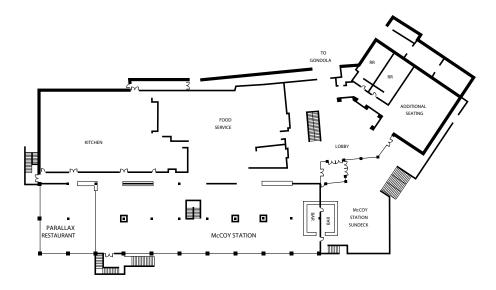
Getting there is an adventure on the Panorama Gondola. Serve your guests champagne or hot chocolate on the way up while they sail over the treetops below. Scenic Gondola Rides all the way up to the summit of Mammoth Mountain are available as well.







	SQUARE FEET	LENGTH & WIDTH	CEILING HEIGHT	THEATER	U-SHAPE	CLASSROOM	BOARDROOM	BANQUET	RECEPTION
McCoy Station	7328 SQ FT	156' L x 47' W	13'					300	500
Parallax Restaurant	1890 SQ FT	38' L x 50' W	12'					100	150





CANYON LODGE

- Located slopeside at Canyon Lodge base area
- 11,779 square feet of meeting and event space
- Mammoth Mountain's largest meeting space

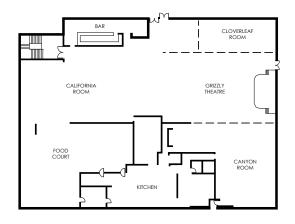
During our winter season, Canyon Lodge is a popular venue to host group activities. It has abundant public space, mountain views and is convenient to reach, either by car or the Village Gondola.

Hold events in the California Room, Cloverleaf Room, Canyon Room, or Grizzly Theater – all located on the fourth floor of the base lodge, and benefit from full-service food and beverage amenities. Canyon Lodge is also a perfect spot for concerts and banquets.





	SQUARE FEET	LENGTH & WIDTH	CEILING HEIGHT	THEATER	U-SHAPE	CLASSROOM	BOARDROOM	BANQUET	RECEPTION
Grizzly Theatre	3031 SQ FT	82' L x 44' W	12'	300	45	140	75	150	350
California Room	4176 SQ FT	60' L x 40' W	12'					200	400
Cloverleaf Room	1761 SQ FT	59' L x 30' W	12'	120	35	66	52	100	175
Canyon Room	2811 SQ FT	60' L x 64' W	12'	280	45	125	58	120	250



MAMMOTH MOUNTAIN INN

- Located across from Main Lodge base area
- 2,000 square feet of meeting and event space
- Unique alpine lodge setting
- Full service restaurant and bar available for social events

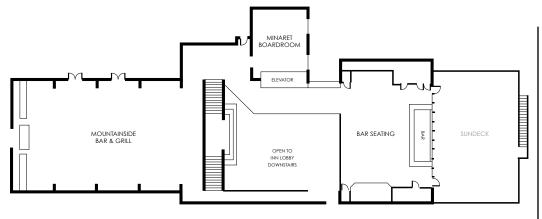
In addition to providing over 200 ski-in, ski-out hotel rooms and condominiums, Mammoth Mountain Inn is home to the 1,890 square-foot Sierra Room and Minaret Boardroom. The Inn has a true rustic lodge ambiance with vaulted ceilings and natural wood beams. Its scenic mountain setting is within walking distance to Main Lodge. The Mammoth Mountain Inn is also home to the Mountainside Bar & Grill on the upper level, which includes a sundeck with views of the slopes.

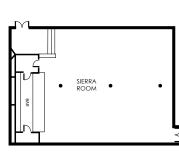






	SQUARE FEET	LENGTH & WIDTH	CEILING HEIGHT	THEATER	U-SHAPE	CLASSROOM	BOARDROOM	BANQUET	RECEPTION
Sierra Room	1890 SQ FT	38' L x 50' W	9'	140	30	70	40	100	150
Minaret Boardroom	240 SQ FT	14' L x 21' W	10'	20	10	6	14	16	20







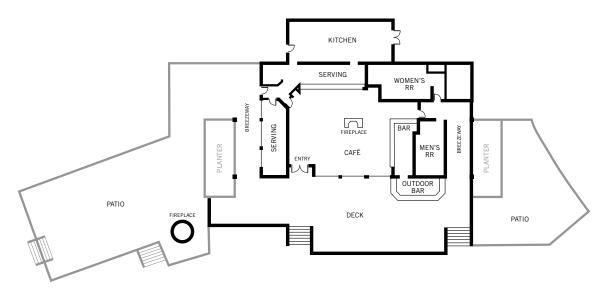
THE MILL CAFÉ

- Located slopeside at the base of Stump Alley Express (Chair 2)
- Over 5,000 square feet of event space
- Ideal for indoor/outdoor events

Host your event mountainside during any season at The Mill Café. This cabin-like venue features wood paneling, a large stone fireplace and ski memorabilia. The Mill is a fun setting for barbecues and gatherings up to 150 people. With bars both inside and out, take advantage of one of the best sundecks in Mammoth while enjoying the spectacular scenery.



	SQUARE FEET	LENGTH & WIDTH	CEILING HEIGHT	THEATER	U-SHAPE	CLASSROOM	BOARDROOM	BANQUET	RECEPTION
Café	1183 SQ FT	40' L x 26' W	24'					60	80
Deck	3900 SQ FT	39' L x 100' W						100	200



THE VILLAGE LODGE

- Located in The Village at Mammoth
- 3,300 square feet of meeting and event space
- Steps away from lodging, restaurants, shopping and winter gondola access

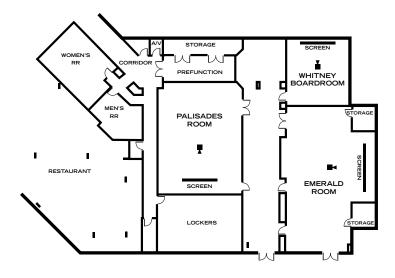
The Village Lodge offers two conference rooms and one boardroom, sharing a common foyer that can be used for program registration or a break area. With 215 deluxe condominiums within walking distance to the Village Gondola, winter access to the slopes is just a short ride away. The Village at Mammoth is the center of town, offering many dining and shopping options, bars, and free transportation via the town's transit system. The Village Lodge is the perfect location for your next meeting or executive retreat.







	SQUARE FEET	LENGTH & WIDTH	CEILING HEIGHT	THEATER	U-SHAPE	CLASSROOM	BOARDROOM	BANQUET	RECEPTION
Palisades Room	1239 SQ FT	40' L x 31' W	10'	100	35	50	38	80	120
Emerald Room	1518 SQ FT	53' L x 34' W	10'	120	35	60	44	100	150
Whitney Boardroom	580 SQ FT	24' L x 23' W	10'	30	20	25	20	30	40





JUNIPER SPRINGS RESORT

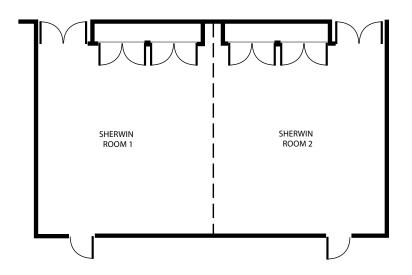
- Located at Eagle Lodge base area
- 1,050 square feet of meeting and event space
- Ski-in, ski-out accommodations

Complete with outdoor hot tubs, a swimming pool, fitness room and ski-in, ski-out lodging, it's no wonder that Juniper Springs Resort is a favorite Mammoth lodging property in the winter. Close to the Sierra Star 18-hole golf course, bike trails and hiking paths, it is an ideal summer location, too.

Studios, one- and two-bedroom condominiums are all slopeside with expansive views of the Sherwin mountain range.



	SQUARE FEET	LENGTH & WIDTH	CEILING HEIGHT	THEATER	U-SHAPE	CLASSROOM	BOARDROOM	BANQUET	RECEPTION
Sherwin Room 1	528 SQ FT	21' L x 24' W	8'	40	16	20	20	30	45
Sherwin Room 2	522 SQ FT	21' L x 24' W	8'	40	16	20	20	30	45
Sherwin Room 1-2	1050 SQ FT	44' L x 24' W	8'	80	35	40	36	60	90



THE WESTIN MONACHE RESORT

- Located in The Village at Mammoth
- 2,600 sq. ft. of meeting and event space
- Steps away from lodging, restaurants, shopping and winter gondola access

The Westin offers three conference rooms on the Lobby level that can be configured in multiple ways, as well as two additional event rooms in the hotel's on-site fine-dining restaurant, Whitebark.

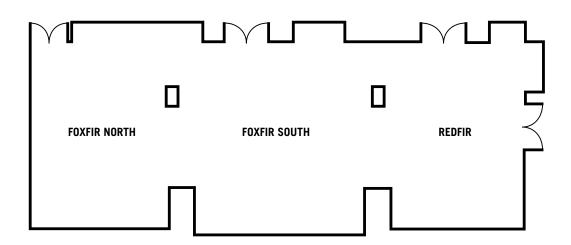
With 230 suites within walking distance to The Village at Mammoth – offering many dining and shopping options, bars, and free transportation via the town's transit system – The Westin is the perfect location for your next meeting or executive retreat. The ski slopes are just a short aerial ride away on the Village Gondola during the winter months.







	SQUARE FEET	LENGTH & WIDTH	CEILING HEIGHT	THEATER	U-SHAPE	CLASSROOM	BOARDROOM	BANQUET	RECEPTION
Foxfir North	557 SQ FT	19' L x 28' W	-	37	22	24	24	37	-
Foxfir South	693 SQ FT	26' L x 26' W	-	47	26	36	28	47	-
Redfir	535 SQ FT	20' L x 25' W	-	40	22	24	24	40	-





TAMARACK LODGE

- Cabin lodging in a tranquil location
- Three-bedroom cabin can accommodate small group functions
- On-site catering

Located on the shores of beautiful Twin Lakes in the Mammoth Lakes Basin, Tamarack Lodge features studios, one- and two-bedroom cabins, and a LEED-certified three-bedroom cabin that was built with the environment in mind.

This historic lodge offers rustic charm and plenty of outdoor adventures just beyond your doorstep, with a cross country ski center in the winter and tons of scenic hiking trails in the summer. Hold your next corporate retreat immersed within the Sierra wilderness.









Mammoth Mountain Ski Area 1 Minaret Road Mammoth Lakes, California 93546 USA

Sales Office +1.949.716.5823 Sales@MammothResorts.com

MAMMOTHMOUNTAIN.COM • JUNEMOUNTAIN.COM

